This is a marketing communication. Please refer to the prospectus of the Fund and to the Key Information Document before making any final investment decisions.

# Allianz European Equity Dividend - AM - EUR

# Fund for dividend stocks from Europe

Investors should note that, relative to the expectations of the Autorité des Marchés Financiers, this fund presents disproportionate communication on the consideration of non-financial criteria in its management.

#### Investment Objective

The fund concentrates on European stocks with the prospect of adequate dividends. The fund has a specific focus on GHG emissions intensity to contribute to shaping a lower carbon economy/society. The investment objective is to achieve long-term capital growth.

# Allianz (1) Global Investors

## **Fund Manager**

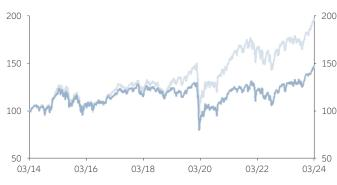


Jörg de Vries-Hippen (since 03/10/2009)

Grant Cheng (since 06/01/2022)

Performance

#### Over 10 Years <sup>1</sup>



Fund (base value = 100) Benchmark (base value = 100)

# Annual Performance (%)<sup>1</sup>

	Fund	Benchmark
03/31/2014 - 03/31/2015	18.91	21.99
03/31/2015 - 03/31/2016	-10.53	-13.71
03/31/2016 - 03/31/2017	11.08	16.95
03/31/2017 - 03/31/2018	-1.32	-0.43
03/31/2018 - 03/31/2019	4.53	5.45
03/31/2019 - 03/31/2020	-24.38	-13.53
03/31/2020 - 03/31/2021	30.17	35.32
03/31/2021 - 03/31/2022	2.06	9.34
03/31/2022 - 03/31/2023	2.77	3.82
03/31/2023 - 03/31/2024	17.01	14.79

# Performance History (%) <sup>1</sup>

	YTD	1M	3M	6M	1Y	3Y	3Y p.a.	5Y	5Y p.a.	10Y	10Y p.a.	S. Inc.	S. Inc. p.a.	2019 2	2020	2021	2022	2023
Fund	6.31	3.49	6.31	12.81	17.01	22.73	7.07	20.81	3.85	47.27	3.95	63.78	4.81	11.78 -1	3.59	16.10	-6.67	15.97
Benchmark	7.63	3.94	7.63	14.56	14.79	30.31	9.22	52.47	8.80	97.09	7.02	113.11	7.48	26.05 -	3.32	25.13	-9.49	15.83

Past performance does not predict future returns.

# **Key Information**

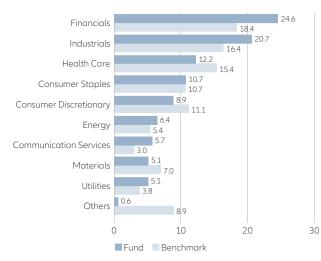
ISIN / German security no.	LU0971552913 / A1W 483
Bloomberg Ticker / Reuters Ticker	AEAMRIE LX / ALLIANZGI01
Benchmark	MSCI Europe Total Return Net (in EUR)
EU SFDR Category <sup>2</sup>	Article 8
Management company	Allianz Global Investors GmbH, Luxembourg
Investment manager	Allianz Global Investors GmbH
Custodian bank	State Street Bank International GmbH - Luxembourg branch
Launch date	10/02/2013
Net assets	1,298.15 mn. EUR
Share class volume	116.48 mn. EUR
Financial year end	9/30/
Distribution payout on 03/15/2024	0.038 EUR
Distribution frequency	monthly
Registered for sale in	AE, AT, BH, CH, CZ, DE, FI, FR, GB, GR, HK, HR, IE, IT, KR, LU, MO, NL, NO, PL, SE, SG, SK, TW
Number of Holdings	41

# **Risk/ Return Ratios**

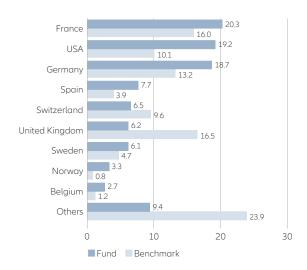
	3 Years	5 Years		
Alpha (%)	-2.16	-4.95		
Beta	0.88	1.04		
Coefficient of correlation	0.92	0.95		
Information ratio	-0.42	-0.95		
Sharpe ratio <sup>3</sup>	0.45	0.19		
Treynor ratio	6.49	3.08		
Tracking error (%)	5.15	5.23		
Volatility (%) <sup>4</sup>	12.67	17.12		
Active share (%) <sup>5</sup>	74.5	54		
Dividend yield (%) <sup>6</sup>	3.99			

# Portfolio Structure<sup>7</sup>

# Sector Breakdown (%)



### Country/Location Breakdown (%)



# Fee Structure

Front-end load (%) <sup>8</sup>	5.00
All-in fee in % p.a. <sup>8</sup>	1.80
TER (%) <sup>9</sup>	1.85

# Top 10 Holdings (%)

TOTALENERGIES SE	4.49
VINCI SA	4.11
UNILEVER PLC	3.76
ALLIANZ SE-REG	3.68
NESTLE SA-REG	3.54
GSK PLC	3.52
INDUSTRIA DE DISENO TEXTIL	3.46
SIEMENS AG-REG	3.36
SANOFI	3.31
SCHNEIDER ELECTRIC SE	3.29
Total	36.52

# **Opportunities**

- + High return potential of stocks in the long run
- Investments specifically in the European stock market
- Dividend stocks outperform in some phases +
- + Focus on sustainable investments
- Broad diversification across numerous securities +
- Possible extra returns through single security analysis and active management

## Risks

- High volatility of stocks, losses possible. The volatility of fund unit prices may be strongly increased.
- Underperformance of the European stock market possible
- Dividend stocks may underperform at times
- Sustainability approach narrows the investment universe
- Limited participation in the yield potential of single securities - Success of single security analysis and active management not guaranteed

# FOR FUND DISTRIBUTORS AND PROFESSIONAL INVESTORS ONLY

- Calculated at the net asset value, excl. front-end load, distributions reinvested. Calculation according to method as defined by BVI, the German Fund Companies Association. Any front-end loads reduce the capital employed and the performance.
- SFDR: EU Sustainable Finance Disclosure Regulation. Information accurate at time of publishing.
- The Sharpe ratio states the relationship between the return generated by the fund and the investment risk. The fund's excess return versus the risk-free market rate is compared to volatility. Negative values are not meaningful.
- Volatility measures the fluctuation range of the fund's performance over a specified period of time. 4)
- Measure of the proportion of fund assets that is invested differently from the benchmark.
- The dividend yield corresponds to the expected dividend by the current price of the share, expressed as a percentage. (eDiv/share price) where: eDiv = product of the last dividend payment and the number of expected dividend payments per year (e.g. the expected dividend for a share with quarterly dividend payment corresponds to the dividend for the last quarter times four). The dividend yield depends both on the amount of the dividend and the current price of the share. Both these key variables may be subject to constant change. The dividend yield is only a snapshot based on the current amount of the dividend and the current share price; as a result, it is not suitable as a result, it is not suitable as a result. an indicator of the future performance of an equity fund.
- This is for guidance only and not indicative of future allocation.
- If the acquisition of Fund units is subject to a sales charge, up to 100% of such sales charge may be collected by the distributor; the exact amount shall be mentioned by the distributor as part of the investment advisory process. This also applies to any payment by the Management Company of an ongoing distribution fee from the all-in fee to the distributor. The all-in fee includes the expenses previously called management, administration and distribution fees. 8)
- TER generally: Total cost (except transaction costs) charged to the fund during the last financial year. TER for funds-of-funds: The costs incurred by the fund itself (except transaction costs). Since the fund held other investment units ("target funds") in the reporting period, further costs, charges and fees may have been incurred at the level of the target fund.

#### Disclaimer

Disclaimer Investing involves risk. The value of an investment and the income from it may fall as well as rise and investors might not get back the full amount invested. Allianz European Equity Dividend is a sub-fund of Allianz Global Investors Fund SICAV, an open-ended investment company with variable share capital organised under the laws of Luxembourg. The value of the units/shares which belong to the Unit/Share Classes of the Sub-Fund that are denominated in the base currency may be subject to a strongly increased volatility. The volatility of other Unit/Share Classes may be different. Past performance does not predict future returns. If the currency in which the past performance is displayed differs from the currency of the country in which the investor resides, then the investor should be aware that due to the exchange rate fluctuations the performance shown may be higher or lower if converted into the investor's local currency. This is for information only and not to be construed as a solicitation or an invitation to make an offer, to conclude a contract, or to buy or sell any securities. The products or securities described herein may not be available for any securities. The products or securities described herein may not be available for sale in all jurisdictions or to certain categories of investors. This is for distribution only as permitted by applicable law and in particular not available to residents and/or nationals of the USA. The investment opportunities described herein do not take into accent the particular particular particular and an anticipation of the taken the taken the taken the taken to be available to be available to be available to be available to residents and/or nationals of the USA. The investment opportunities described herein do not take into accent the taken taken the taken to be available to be a account the specific investment objectives, financial situation, knowledge, experience or specific needs of any particular person and are not guaranteed. The Management Company may decide to terminate the arrangements made for the marketing of its collective investment undertakings in accordance with applicable de-notification regulation. The views and opinions expressed herein, which are subject to change without notice, are those of the issuer companies at the time of publication. The data

used is derived from various sources, and assumed to be correct and reliable at the used is derived from various sources, and assumed to be correct and reliable at the time of publication. The conditions of any underlying offer or contract that may have been, or will be, made or concluded, shall prevail. For a free copy of the sales prospectus, incorporation documents, daily fund prices, key investor information, latest annual and semi-annual financial reports, contact the management company Allianz Global Investors GmbH in the fund's country of domicile, Luxembourg, or the issuer at Global Investors GmbH in the fund's country of domicile, Luxembourg, or the issuer at the address indicated below or regulatory. allianzgi.com. Austrian investors may also contact the facility and information agent Erste Bank der österreichischen Sparkassen AG, Am Belvedere 1, AT-1100 Wien. Please read these documents, which are solely binding, carefully before investing. This is a marketing communication issued by Allianz Global Investors GmbH, www.allianzgi.com, an investment company with limited liability, incorporated in Germany, with its registered office at Bockenheimer Landstrasse 42-44, 60323 Frankfurt/M, registered with the local court Frankfurt/M under HRB 9340, authorised by Bundesanstalt für Finanzdienstleistungsaufsicht (www.bafin.de). Allianz Global Investors GmbH has established branches in France, Italy, Spain, Luxembourg, Sweden, Belgium and the Netherlands. Contact details and information on the local regulation are available here (www.allianzgi.com/Info). The Summary of Investor Rinktor Finalski, French, German, Italian and Summary of Investor Rights is available in English, French, German, Italian and Spanish at https://regulatory.allianzgi.com/en/investors-rights. The duplication, publication, or transmission of the contents, irrespective of the form, is not permitted; except for the case of explicit permission by Allianz Global Investors GmbH